



29 February 2024

Jenwil BlueStar Global Wealth Accelerator

Fund Details

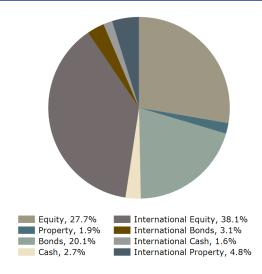
Fund Category Worldwide Multi Asset Flexible **Benchmark** Avg Worldwide Multi Asset Flexible

Risk Profile Aggressive Investment period 5 years or longer 01 July 2015 Launch Date **Fund Size** R 13 million **Platform** Glacier

Fund Objective

The wrap fund aims to provide a high level of capital growth over the long term. Investors in this fund are prepared to tolerate high fluctuations in the value of their investment over the short term. The fund will be diversified across all major asset classes with a strong bias towards equities (maximum of 100%) and can invest in South African and/or foreign markets up to 100% either way. Investors in this fund should have a minimum investment horizon of 5 years or longer. The fund is not compliant with Regulation 28 of the Pension Funds Act.

Asset Allocation

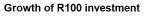


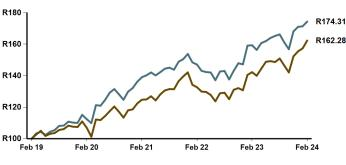
Investor Profile

The fund is suitable for investors seeking:

- High level of capital growth over the long term
- Able to tolerate high levels of volatility, with diversification across
- asset classes both domestic and foreign
- A minimum investment horizon of 5 years or longer

Cumulative performance - 5 years *





Jenwil BlueStar Global Wealth Benchmark

Performance (%)	Fund*	Benchmark
1 Month	1.74	3.16
3 Months	3.72	6.60
6 Months	4.89	7.54
1 Year	9.44	14.12
2 Years (annualised)	8.88	10.60
3 Years (annualised)	7.84	9.16
5 Years (annualised)	11.75	10.17
Since Launch	10.73	8.05

Risk statistics (5 years)	Fund*
Returns (annualised)	11.75%
Standard deviation (annualised)	9.70%
% Positive months	65.00%
Maximum drawdown	-10.84%
Sharpe ratio	0.60

Manager Selection	
36ONE BCI Flexible Opportunity	Fairtree Equity Prescient
Amplify SCI Flexible Equity (Abax)	Glacier Global Stock FF (Dodge & Cox)
Amplify SCI Global Equity FF (Sarofim&Co)	GRANATE BCI FLEXIBLE FUND
Amplify SCI Strategic Income (Terebinth)	Methodical BCI Equity
Catalyst Global Real Estate Feeder	Ninety One Global Franchise Feeder
Coronation Global Emerging Markets Flexible	Prescient Flexible Bond
Coronation Global Optimum Growth	SIM Top Choice Equity

Monthly Fund Performance* (%)	Jan	Feb	Mar	Apr	May	Jun	Jul	Aug	Sep	Oct	Nov	Dec	YTD
Fund 2024	0.23	1.74											1.97
Fund 2023	8.08	0.15	-1.87	2.78	0.79	1.23	0.78	0.59	-3.04	-2.70	7.19	1.71	16.16
Fund 2022	-3.47	-0.95	-2.71	-0.53	-0.20	-3.45	4.03	0.24	-3.77	3.99	3.35	-0.48	-4.30

Fees (% incl. VAT)	
Annual wrap fee	0.37
Underlying Manager TER's	1.00

^{*} The investor is liable for CGT on any transactions in the units of the underlying unit trusts within the wrap funds. Compulsory investments are not subject to CGT. Performance is calculated using net returns (after fees) of the underlying unit trusts, and quoted excluding wrap fund fees. Performance quoted is pre-tax. Fund performance numbers shown are for a notional portfolio and do not reflect the actual performance of the client invested in the wrap fund due to timing differences of investments or disinvestments of the client. Benchmark returns for CPI are based on actual published returns and an estimated one month return for the month of the report date. ASISA Benchmark returns are the ASISA returns available as at the time of reporting.

The Jenwil BlueStar Global Wealth Accelerator Wrap Fund, is developed and managed by Sanlam Investments on behalf of Jenwil BlueStar.



29 February 2024



Jenwil BlueStar Global Wealth Accelerator

Manager Comment

Both the UK and Japan moved into a technical recession in Q4 2023 after posting two consecutive quarters of negative economic growth. UK Prime Minister Rushi Sunak is under pressure to find ways to stimulate the UK economy and address the country's cost of living crisis. Japan battled with high economic uncertainty and inflation, which weighed heavily on private consumption and foreign investment.

US inflation rose more than expected in January because of stubbornly high shelter prices which impacted consumers. A preliminary Reuters poll showed that China's manufacturing activity contracted in February as factory owners struggled to secure local and international orders. Eurozone business activity fell for the ninth month in a row, but the rate of decline eased in January.

In SA, President Cyril Ramaphosa delivered his State of the Nation Address and Finance Minister Enoch Godongwana presented the National Budget. In these speeches, government updated citizens on the steps it will take to move the economy in the right direction.

After a positive start to 2024, global equity markets accelerated in February, with the MSCI World Index ending the month at 4.24% in dollar terms. Emerging markets (EMs) underperformed developed markets (DMs) for four consecutive months before February but managed to slightly beat DMs, with the MSCI EM Index ending positively at 4.77% month-on-month (m/m) in dollar terms. Chinese equites rallied strongly due to economic stimulus and contributed to the performance of the MSCI EM Index. Although it was announced that Japan slipped into a recession, the Nikkei still managed to end the month positively at 7.99% in yen terms. Both Global Bonds and Global Property entered negative territory at -1.26% m/m and -0.55% m/m in dollar terms. Tech stocks contributed to the S&P 500's positive performance of 5.34% m/m in dollar terms, with Nvidia, Meta and Amazon being the top contributors. The Dow Jones Index was positive at 2.5% m/m in dollar terms and the FTSE gained 0.19% m/m in pound.

The South African stock market was in negative territory in February, when the FTSE/JSE All-Share Index ended at -2.44% in rand terms. Industrials and Financials were negative, at -0.79% m/m and -1.2% m/m, but Resources was the biggest laggard, at -6.92% m/m. Local Property and Cash were both positive for the month, at 0.82% and 0.65% respectively in rand. The bond market underperformed, with the FTSE/JSE All-Bond Index ending at -0.58% m/m in rand terms. Bonds of 1-3 years ended the month at -0.04%, with bonds of 3-7 years at -0.88%, bonds of 7-12 years at -0.78% and bonds of above 12 years ending at -0.53%.

Expectations of sustained higher US interest rates boosted the dollar, which was stronger against all major DM and most major EM currencies in February. The rand was among the worst-performing currencies. It depreciated against the US dollar by -3.05% m/m, the euro by -2.68% m/m and the pound by -2.4% m/m. However, the currency appreciated against the Japanese yen by 2.39% m/m.

Portfolio Manager



Luke McMahonBCom (Accounting)
BCom (Hons) Business
Administration

About the Portfolio Manager

Luke holds a B.Com (Accounting) degree and B.Com (Hons) degree in Business Administration from the University of the Western Cape (UWC). He also holds a Master's degree in Business Management from the University of the Western Cape and is a CFA Level 1 candidate. He joined Glacier Research team as investment analyst in January 2016, with responsibilities being local and offshore fund manager research. He has written numerous financial articles, published in the Financial Mail and Moneyweb, and has participated in numerous investment roadshows as a presenter and panel facilitator. Luke left Glacier Research and joined Sanlam Multi-Manager International in September 2019 as a portfolio manager in the Retail Implemented Consulting team.

Manager Information

Sanlam Multi Manager International (SMMI) (Pty) Ltd

Physical address

55 Willie van Schoor Avenue, Bellville, 7530 Postal Address: Private Bag X8, Tygervalley, 7536 Website: www.sanlaminvestments.com

Contact Details

Tel: +27 (21) 950-2500 Fax: +27 (21) 950-2126

Email: siretail@sanlaminvestments.com

Investment Committee

The investment committee forms an integral part of the investment management process. The investment committee members are involved in the process of multi management by participating in the Investment Committee Framework (the "Framework"). This Framework provides intermediaries with a platform to share their research and views with qualified investment professionals who will, based on certain constraints, construct a portfolio taking the intermediary's research into account.

Rothea van Biljon - CFP®, Senior Financial Planner & Investment Specialist

Dr Jaco Fouché - PhD, CA(SA), CFP®, Financial Planner & Investment Specialist

Jean van Biljon - Financial Planner & Investment Specialist Jan Botha - H Dip Fin, Adv CFP (Inv) Luke McMahon - BCom (Accounting), BCom (Hons) Business Administration

Rocco Carr - Advanced Collective Investments & Adv CFP (Inv) Monique Groenewald - B.Com Law, B.Com Hon, Post Graduate Diploma in Financial Planning

The information contained in this document has been recorded and arrived at by Glacier Financial Solutions (Pty) Ltd (FSP) Licence No. 770 in good faith and from sources believed to be reliable, but no representation or warranty, expressed or implied, is made as to the accuracy, completeness or correctness. Past performance is not necessarily a guide to future performance. Changes in currency rates of exchange may cause the value of your investments to fluctuate. The value of investments and income from them may therefore go down as well as up, and are not guaranteed. The information is provided for information purposes only and should not be construed as the rendering of investment advice to clients. Glacier Financial Solutions (Pty) Ltd and its' shareholders, subsidiaries, agents, officers and employees accordingly accept no liability whatsoever for any direct, indirect or consequential loss arising from the use or reliance, in any manner, on the information provided in this document. Total expense ratios (TERs) are calculated quarterly and are accurate at the latest available date quoted on this document, intermediary and LISP fees are client-dependent and therefore not reflected. The wrap fund is made up of registered Collective Investment Schemes. The Minimum Disclosure Document of the underlying funds can be obtained from the respective Managers.